
ASSEMBLY OF WALL MIRROR MOUNTING HARDWARE



TOOLS REQUIRED:


PLIERS CHANNEL LOCKS a) LOCATE WIRE, WIRE CRIMP SLEEVE, AND SLIDE CRIP SLEEVE OVER WIRE



b) SLIDE WIRE THROUGH MIRROR HANGING LOOP




d) BEND BACK WIRE AT MIRROR HANGING LOOP & TWIST WIRE TIGHTLY NO LESS THAN FOUR TIMES



e) SLIDE WIRE CRIMP SLEEVE OVER SHORT END OF WIRE



 f) USING PLIERS OR CHANNEL LOCKS SECURE CRIP SLEEVE IN PLACE



g) DUPLICATE ON OPPOSITE SIDE OF WIRE – ATTACH MIRROR HANGER LOOPS TO BACK OF MIRROR FRAME WITH SELF TAPPING SCREWS PROVIDED